

New Year Greetings for Parents, May every day of the New Year glow with good cheer and happiness for you and your family.

HAPPY NEW YEAR…



NATIONAL PUBLIC SCHOOL

KENGERI, BENGALURU.

Newsletter- Montessori I



Language: Jollyphonics: First Sound, action and rhyme of h,j,k,l,.

Enrichment of vocabulary;

Words beginning with sounds of h,j,k,l respectively.

Writing:

Worksheets and note books based on capital letters: A, B, C. Exercise of practical life:

Communication:

About christmas festival. Garden.

Science:

Things which goes together. Exercise of practical life:

·How to carry, hold ,put down , lift, unfold and fold a napkin.

Sensorial:

Geometrical cards, Binomial and Trinomial square

Arithmetic:

Number rods and Cards Cards and counters Sand paper figure- 7,8.

Frills and Shades:

Folds and Shades: Jewellery paper pasting-Jingle bells Woolen pasting gloves and mitten

Take Home: Santa claus band.

RHYMES

Jingle bells. Season rhymes. Rhymes about food.

Note to Parents:

Dear Parent,

Kindly converse in English in all possible circumstances at home with yourn ward, as it will help them with better understanding of all concepts, as the mode of communication at School is only English.

We appreciate your co-operation.

Practice work schedule

We are introducing to write the capital letters . Hence Practice work sent on Tuesday should be submitted by Thursday and Friday's work should be submitted on Monday. Hence forth almanac will be held back at school on Monday and Thursday

Sponge Dabbing

I- Chiru Vikram

II - Parinath Sumana Arunagiri

III- Saanvi Komarala

Jpcoming Competitions

Best Glicks

Cards and Counters.

Zero activity.

Chit game.

Writing: 7,8



CCA - 8 Details Clay Modelling

Date: 20-1-2020 Monday

Time Limit: 45 min

Parents have to train their child to create models of food items like an ice-cream, pizza, burger, cake etc. Children have to make any three models of their own choice. Following coloured clay -- Yellow, orange, dark blue and pink, green and purple will be provided at school.

Judgement will be done under the parameter:

- 1.Independent work.
- 2.Completion.
- 3.Creativity.



New Year Greetings for Parents, May every day of the New Year glow with good cheer and happiness for you and your family.

HAPPY NEW YEAR ·

Dear Parent.



NATIONAL PUBLIC SCHOOL

Newsletter- Montessori II



What's Next?

Language

Introduction to blending of 2 and 3 letter words 'o' family.

Nouns.

Moveable alphabet (Identify the sounds in succession for the given word) Writing: cursive letters, capital letters

Exercise of practical life

How to wash hands

How to sweep the floor and collect the dust.

Sensorial

Touch tablets

Arithmetic

Short bead chain

Dynamic part - Multiplication

Writing:41-60

Peak At Our Weeks

Language

Introduction to jolly phonic sounds:

"k, x, f, y, z"

Writing: cursive letters and capital letters.

"i" family words.

Identifying first and last sound in a word.

Exercise of practical life

How to pour oil and liquid. Shelling peas or ground nut

Sensorial

Fabrics

Arithmetic

Dynamic part - Addition

Writing: 41-50

Geography & GK

Introduction to Indian States Sink and Float activity

Frills and Shades:

Folds and Shades: New Year greeting card. Take Home:

Wall hanging - X-mas tree.

General Knowledge



Topic:

- --> Means of communication
- --> Introduction to Indian States
- --> Sink and Float activity
- --> Colours.

Note to Parents:

Dear parent,

Kindly converse in English in all possible circumstances at home with your ward, as it will help them with better understanding of all concepts, as the mode of communication at School is only English.

We appreciate your co-operation.

CCA - 7

1. Punarvi. N

CCA-8 Details Biscuit Art Date: 20-1-2020, Monday Time Limit: 45 min

- 2. Ridhi.G & Aadvika.M
- 3. Manasvi.D & Kavani Rohit

(Jpcoming Competitions



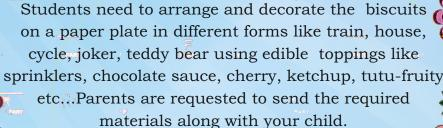






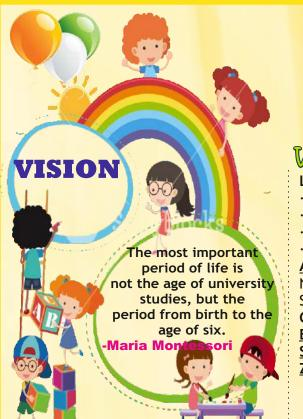






Judgement will be done under the parameter:

- 1.Creativity
- 2.Completion.
- 3.Presentation



May every day of the New Year

glow with good cheer and

happiness for you and your

HAPPY NEW YEAR

Dear Parent,

family.

NATIONAL PUBLIC SCHOOL KENGERI, BENGALURU Newsletter- Montessori III



Language:

·Diagraphs: 'oi', 'oy', 'aw'

·Blends: sp, sm, sk

·Revision of 'This and That', These and Those'.

·Descriptive writing.

Arithmetic: Number Names 61 to 70

Numbers 301-350 Subtraction snake game Concepts: Ordinal numbers Epl: Lace Frame, Winnowing

Sensorial: Decanomial Squares Exercises

Zoology: Parts of a Lobster

General Knowledge



Topic:

1.Colours.

2. Primary & Secondary colours.

Peak At Our Weeks

Language:

·Revision of 'This and That',

'These and Those'.

Diagraph: 'ai', 'ay', 'ar', 'ea'

·Blends: 'sn" 'pl" 'pr'

Descriptive writing.

·Sight words: Names of Eatables.

·Sentences with action words

·Gender

Arithmetic

·Greater, lesser and equal with symbols.

·Stamp game -subtraction

·Revision of Number Names

·Revision of Groups of tens.

·Addition with objects.

·Short bead frame subtraction.

Revision of numbers: 1-300

Sensorial:

Decanomial Squares Exercises

Geography: Revision Bay & Peninsula

EPL: Sieving, Ribbon frame

Zoology:

·Parts of a Snail Parts of a Frog

Note to Parents:

Dear Parent,

We are introducing Kannada as a second language for KG II & Mont III students.

We will be teaching them to identify and write kannada varnamale.

We request parents to encourage & guide your child when kannada practice work sheets are sent...

Frills and Shades:

Folds and Shades:

Paper folding: Rudolf Reindeer

Dustbin

Take Home:

Wreath.



Boys:

1. M. Goutham Sumedh

2.Puneeth Chandra.R.H.

3. Devik.J

Girls:

1. Adhya.G

2. Riya.R.Gosetty

3. B.Rithvi

Upcoming Competitions

est Clieks













Topic: I Can Make it Date: 20-01-2020, Monday

Time Limit: 45 Min.

* Students need to prepare any one food item (Without fire) Ex: Sandwich /Salads/Chats or Sweets with good nutritional values.

* Students need to carry necessary ingredients & a paper plate to present it.

Judgement will be done under the parameter:

1.Taste.

2.Creativity.

3. Nutritional Value.



New Year Greetings for Parents,

May every day of the New Year

happiness for you and your family.

glow with good cheer and

HAPPY NEW YEAR · ***

NATIONAL PUBLIC SCHOOL

KENGERI, BENGALURU

Newsletter-KG-I

Introduction to blending of 2 and 3 letter words 'o 'family. **Numbers:**

Oral: 1-80 Writing: 61 - 70

General Knowledge



World Around Me

- 1. Means of Transportation.
- 2. Primary & Secondary Colours.

Peak At Our Weeks

English:

Introduction to cursive letters. Introduction to jolly phonic sound:

'v' 'x', 'w', 'q','y','z'. Revision of capital and Introduction to blending of 2 and 3letter words: 'i ' family. **Numbers:**

Numbers: Oral: 1 -60 Writing: 51-60. Concept: Odd one out.

Frills and Shades

Folds and Shades: New year greeting card. Take Home:

Wall hanging - X-mas tree.

Note to Parents:

Dear parent,

Kindly converse in English in all possible circumstances at home with your ward, as it will help them with better understanding of all concepts, as the mode of communication at School is only English. We appreciate your co-operation.

Jan

I - Nireeksha M S

II - Anika Shashank, Sai Rushil Y

III - A Bhavisha, Aayush N S

KG I B:

I – Aarav Pramod

II - Dhanvi J N, Rusheek Reddy S

III - Namith P Vardhan, Vihan M P

KG I C:

I – Rayyan Zubair Shariff

II - Lokamanya A, Sai Ruthvik Y

III - Nihaanth Suswaram . Tvisha N Shettv

Best Cliers















Date: 20-1-2020, Monday Time Limit: 45 min


Students need to arrange and decorate the biscuits on a paper plate in different forms like train, house, cycle, joker, teddy bear using edible toppings like sprinklers, chocolate sauce, cherry, ketchup, tutu-fruity etc...Parents are requested to send the required materials along with your child.

Judgement will be done under the parameter:

1.Creativity

2.Completion.

3. Presentation.



New Year Greetings for Parents,

May every day of the New Year

happiness for you and your family.

glow with good cheer and

HAPPY NEW YEAR

Dear Parent,

NATIONAL PUBLIC SCHOOL

Newsletter- KG-II

What's Next?

English:

- ·Diagraphs: 'oi', 'oy'
- Ea as sight word
- ·Blends: sp, sm, sk
- Opposites
- Numbers:
- One more and two more
- ·Addition
- Number names 31 to 40
- Numbers 301 to 350

English:

- ·Revision of 'This and That', 'These and Those'.
- ·Diagraph: 'ai', 'ay'.
- ·Blends: 'sn'.
- ·Descriptive writing.
- ·Sight words: Names of Eatables.
- ·Sentences with action words **Numbers:**
- ·Numbers: 251-300.
- ·Greater, lesser and equal
- with symbols. ·Number Names 21-30

Peak At Our Weeks Frills and Folds: Note to Parents:

Folds and Shades: Paper folding: Rudolf Reindeer

Dustbin

Take Home: Wreath.

Dear Parent,

We are introducing Kannada as a second language for KG II & Mont III students. We will be teaching them to identify and write kannada varnamale.

We request parents to encourage & guide your child when kannada practice work sheets are sent.



an

2020

CHAMPI

General Knowledge



Topic:

- 1. Life Cycle of a butterfly and Exploring wild life.
- 2. Primary & Secondary Colours...

Fun Games

KG II-A- Boys I. Tanmay Tejaswi. P II.Kinshuk III. Vihaan. H

KG II-B-Boys I.Aditya S **II.Ayush Srinivas** III.Lakith S

KG II-C-Boys

KG II-A- Girls I.Aditi Barahagar II.Taanva S III.Shriya Jain

KG II-B- Girls I. Vidita Patil II.R .Sahana III.Siri Kambalyal

KG II-C-Girls I.Aadhya S II.Pancham M III.Aleena Mehr

Best Clicks I.Purav Gowda N **II.Thanav Ashok** III.Ujwal K.M
















Topic: I Can Make it CCA -8 Details Date: 20-01-2020, Monday Time Limit: 45 Min.

- * Students need to prepare any one food item (Without fire) Ex: Sandwich /Salads/Chats or Sweets with good nutritional values.
- * Students need to carry necessary ingredients & a paper plate to present it.
 - Judgement will be done under the parameter:
 - 1.Taste.
 - 2.Creativity.
 - 3. Nutritional Value.





New Year Greetings for Parents,

May every day of the New Year

happiness for you and your family.

glow with good cheer and

HAPPY NEW YEAR

Dear Parent,

NATIONAL PUBLIC SCHOOL

KENGERI, BENGALURU

Newsletter- Nursery

What's Next?

English:

Writing: Letter - K, L, M. Introduction to jolly phonic sounds: L, M,O.

Numbers:

Introduction to Number 6 and 8.

Concept:

Inside and Outside.

Number writing: No. 6 & 8. Picture talk: In the garden.

General Knowledge



- Topic: --> Rhymes Narration.
 - --> Things we can do.
 - --> Matching the similar objects.
 - --> Matching with related things. which goes together.

Peak At Our Weeks

English:

Writing: Letter - G, H, I, J. Introduction to jolly phonic sounds:

'G, H, J'. Tracing the loops.

Numbers:

Concept: Wide and Narrow Matching similar objects. Matching number quantities. Count and write numbers. Writing: No. 1 to 5.

Story: The Clever Monkey Christmas celebration.

Frills and Folds:

Jewellery paper pasting-

Jingle bells

Woolen pasting -

Gloves and mittens.

Take Home: Santa claus wrist bands.

Rhyme Time

Hum honge kamiabh.... Head shoulder.... Gardener plants Machali jal ki rani....

Note to Parents:

Dear parent,

Kindly converse in English in all possible circumstances at home with your ward, as it will help them with better understanding of all concepts, as the mode of communication at School is only English.

Jan

2020

We appreciate your co-operation. Practice work schedule

We are introducing to write the capital letters . Hence Practice work sent on Tuesday should be submitted by Thursday and Friday's work should be submitted on Monday. Hence forth almanac will be held back at school on Monday and Thursday

Nur A: I - Shamanth.P.S II - Karthikeya.B.N

III - Vyom.J

Nur B: I-Dhritan.N II -Geetarika III -Aniv Aradhya. B

Nur C: I- Ishank.A.V II -Rakshan.M III -Atharv. A

Best Clicks













CCA - 8 Details Clay Modelling

Date: 20-1-2020 Monday

Time Limit: 45 min

Parents have to train their child to create models of food items like an ice-cream, pizza, burger, cake etc. Children have to make any three models of their own choice. Following coloured clay --Yellow, orange, dark blue and pink, green and purple will be provided at school.

Judgement will be done under the parameter:



